

Student's Book

Jenny Dooley - Virginia Evans









Contents



MODULE	TOPIC	VOCABULARY	GRAMMAR	READING	SPEAKING & FUNCTIONS	LISTENING	WRITING
Let's Start! pp. 4-9	• Review	Vocabulary review (family members, school subjects, ordinal/cardinal numbers, personal possessions, places, time)	Grammar review (possessive case pronouns, possessive adjectives, plurals, to be, there is/are, prepositions of place/ movement)		Greetings and introductions Talking about family members Talking about location Telling the time Giving personal information	Listening for specific information	
1 pp. 10-17	 A new room It's party time! Hobbyland Are you game for a video game? 	things in a house household chores free-time activities	Present Continuous Present Continuous (future meaning) Present Simple Present Simple vs Present Continuous -ing form	A dialogue (multiple choice) A cartoon strip (identifying meaning from context) Doing a quiz An article (taking notes)	 Talking about one's room Making preparations for a party Making invitations Talking about free-time activities Pronunciation: /ʌ/, /ɒ/ 	Identifying key information Listening for specific information	about your room an invitation to a party an email about your favourite video game
People, home	op. 18-19 Skill	s Practice					
p. 20 Enta the	e Dragon		p. 21 Fun Tir	ne	pp. 22-23 Mod	lular Revision 1	
2 pp. 24-31	Life in the past People that changed the world Heroes and Villains The person I admire	 activities jobs (character) adjectives 	Past SimpleHadCould	A dialogue (multiple matching) An article (matching) An article (sequencing events)	Talking about past civilisations Talking about famous people in the past Talking about heroes/villains Talking about the past Pronunciation: /aɪ/, /iː/	Listening for specific information Matching	 about Ancient Greeks and Ancient Egyptians about famous people an article about Florence Nightingale
People, social li	fe and work pp	. 32-33 Skills Practice	е				
p. 34 Myths 8	& Legends (King	Arthur)	p. 35 Fun Tir	ne	pp. 36-37 Mod	lular Revision 2	
pp. 38-39	ACROSS CU	LTURES: Theme Parks	with a Difference!	CLIL T	IME: Cryptology (N	laths)	
3 pp. 40-47	Bear it in mind! Furry friends My pet My pet dog	 wild animals parts of animals pets 	Comparatives Superlatives Adverbs of degree	A dialogue (gap fill) An article (T/F/DS) Short texts (matching) An article (multiple choice)	Describing animals Comparing animals At the vet's Pronunciation: /aɪ/, /ɪ/	Completing a fact file Multiple matching	sentences comparing animals an animal fact file an article
Nature pp. 48	3-49 Skills Pract	ice					
p. 50 Enta the Dragon			p. 51 Fun Time		pp. 52-53 Modular Revision 3		



pp. 54-61 People, travelling p. 64 Myths & pp. 68-69	Legends (Gods	 holiday activities weather, seasons and months clothes Op. 62-63 Skills Praction of Thunder	Be going to Tuture Simple Be going to vs Future Simple Revision of tenses tice	A dialogue (T/F) An article (multiple choice) Short texts (matching) An email (comprehension)	 Talking about holiday plans Talking about the weather Asking for and giving an opinion Pronunciation: 25: , 3: 	Matching Listening for specific information	 a few sentences about your plans predictions an email from
p. 64 Myths & pp. 68-69	Legends (Gods		tice		70.77 70.7		holiday
рр. 68-69		of Thunder)					
	ACROSS CIT		p. 65 Fun T	ime	pp. 66-67 Mod	dular Revision 4	ļ
	ACNOSS CO	LTURES: National Ani	mals from around	I the World! CLIL 1	ΓΙΜΕ: A Poem for al	l Seasons (Liter	ature)
pp. 70-77	A fall at the mall Nothing to wear Food Court Kids feeding kids	clothes & patterns accessories food items & food-related words	Comparatives – Superlatives as as too – enough a lot of/much/many/a few/ a little	A dialogue (gap fill) An article (T/F) Completing a quiz A cookbook page (comprehension)	 Talking about clothes Shopping for clothes Talking about food & food preferences Pronunciation: /tʃ/, /ʃ/, /j/ 	 Identifying speakers and specific information Checking predictions Sequencing instructions 	sentences about your clothes a food recipe
People and Food	pp. 78-79 Ski	ills Practice					
p. 80 Enta the	Dragon		p. 81 Fun T	ime	рр. 82-83 Мо	dular Revision 5	1
pp. 84-91	In Concert Rhythm and style Great discoveries Lost worlds	 musical instruments music science 	 A/An/The Clauses of Result Used to Negative Questions 	A dialogue (sequencing events) An article (identifying key information) An article (comprehension)	 Talking about music Talking about past habits Buying a ticket by phone Pronunciation: /s/, /k/, /tʃ/ an interview 	Identifying people's opinions Listening for specific information	about a traditional musical instrument a poster about music an article about King Tutankhamen about a lost city
People, social life,	, culture pp. 92	2-93 Skills Practice					
p. 94 Myths & Legends (El Dorado) p. 95 Fun Time pp. 96-97 Modular Revision 6							
pp. 98-105	Saving the whale! Wild about animals Land and sea Carlsbad caverns	 endangered animals animal babies natural features 	Modal Verbs (can, could, should, may, must, have to) Relatives (who/ which/where) -ed/-ing adjectives	(skimming) • An article (T, F, DS)	Talking about ability Describing animals Roleplay: acting out an interview Making suggestions Pronunciation: /ʊ/, /uː/	Checking specific information	 a paragraph about what you can do rules for an animal park an article about a place in your country
Nature pp. 106-107 Skills Practice							
p. 108 Enta the	e Dragon		p. 109 Fun	Time	pp. 110-111 r	Modular Revisio	on 7

Let's Start!

1 a) Read and complete the dialogue with the phrases below. Listen and check.

What's your name

• This is my friend

How are you

Nice to meet you

Where are you from

I'm fine

Sue: Hi! I'm Sue. **1)**

Lucy: My name's Lucy.

Sue: 2) ______, Lucy. Where

are you from?


Lucy: I'm from Liverpool. 3) ______?

Sue: I'm from Manchester. 4)

, Anna.

Lucy: Hi, Anna. 5) ______?

Anna: Hi! 6) , thanks.



b) Over to you: In groups of three, act out a dialogue similar to the one in Ex. 1a.

2 a) Look at Kate's family tree. Complete the sentences with words from the box.

• cousin • sister • mum • uncle • aunt • brother • grandpa • grandma • husband • wife

CONTRACT OF THE PARTY OF THE PA

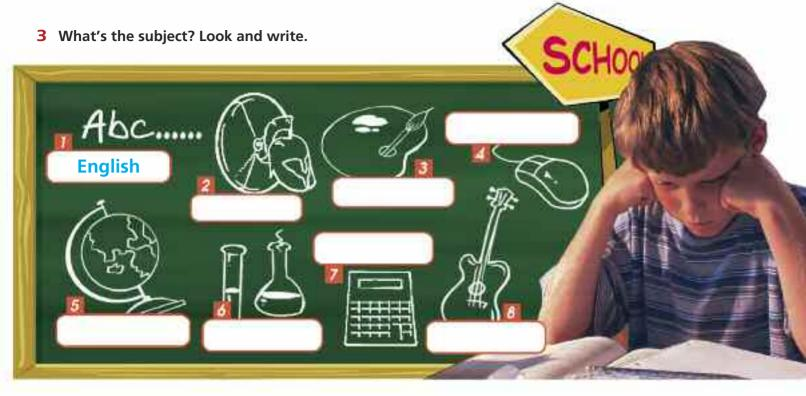
- 5 Helen is Bob's ______. 1 Kate is Emma's sister. **8** Bob is Emma's . 2 Jack is Kate's _____. 6 Frank is Jack's ______ . 9 Jane is Kelly's ______ .
- **3** Tom is Peter's ______. **7** Beth is Tom's ______ . **10** Jack is Jane's _____ .

4 Helen is Kelly's ______.

b) Who is Peter's mum? Who is Jane's nephew? Who is Frank's niece? Tell the class.







4 Write the numbers.



5 Read and match.

- **1** 1,000
- 2 1,000,000
- 3 1,000,000,000
- 4 1,200,000
- **5** 103
- **6** 10,100

- a one hundred and three
- **b** a thousand
- c ten thousand one hundred
- **d** a million
- e one million two hundred thousand
- **f** a billion

6 Write the numbers.

first: one	thirty-first:		
eighty-third:	twelfth:		
fifty-second:	twentieth:		
fifth:	hundredth:		
7 Complete the short	dialogues. Then take		

- roles and act out.
- 1 A: Is Peter's birthday on the nineteenth (19) or the ________(17) of August?
 B: On the _______(19), of course.
- How many times do I need to tell you? 2 A: Do you know when Bonfire Night is?
 - **B:** It's on the ______ **(5)** of November.
- 3 A: Dad, will you come to the match?
 - **B**: Which match?
 - A: Oh, Dad! The one on the ______(12).
 - **B**: But that's tomorrow.
 - A: Exactly!
- 4 A: Does Pat live on the (3) floor?





Complete the table.

Subject pronouns	Object pronouns	Possessive adjectives	Possessive Pronouns
I	me	my	mine
you			yours
		his	his
	her		hers
it	it	its	_
	us		ours
	you		yours
		their	theirs

	D. Tes, they re mine (i). Thank you.
2	A: Is that Tina's guitar? B: No, it's (he) (she) is new.
3	A: Are those (she) books? B: Yes, they are. She's looking for them.
4	A: Is that Peter's car? B: No, it's Alan's (he) is a BMW.
5	A: Is this (you) new computer? B: Yes. Do you like (it) colour?
6	A: Are those (we) umbrellas? B: Yes, they are. Why are they on the table?
7	A: I don't know where my glasses are. Can (you) give (I) yours?
	B: Sure. Here. Take (they).
8	A: My pen-friend, Olga, is visiting (I). She is a lot of fun.
	B: Bring (she) to the party. I want to meet (she).



4 What is there in Tina's room? Talk with your friend.



- 1 schoolbag
- 3 clock
- 2 books
- 4 CDs

- 5 radio
- 6 basketball
- 7 teddy bears
- 8 poster

- **1 A:** There's a schoolbag in Tina's room.
 - **B**: Where is it?
 - **A:** It's on the floor.

5 b Listen and choose.



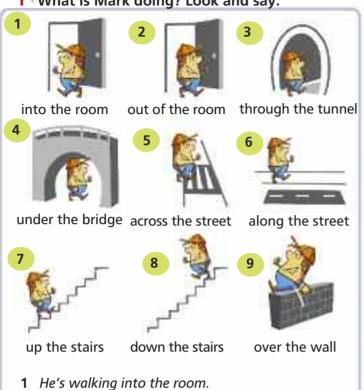
6 Make the words plural.

1	a door	_	doors
2	a bus	_	
3	a horse	_	
4	a scarf	_	
5	a baby	_	
6	a bag	_	
7	a tooth	_	
8	a mouse	_	
9	a jumper	_	
10	a dress	_	
11	a watch	_	
12	a box	_	



Let's Start!





2 Choose the right prepositions of movement.



Starter Module

3 Put the words in the right category.

- hockey
- table tennis
- badminton
- baker's
- carpet
- cycling
- peas
- newsagent's

- hospital
- crisps
- cupboard
- butter
- cereal
- ZOO
- honey
- theatre

- athletics
- meat
- wardrobe
- armchair
- circus
- mirror
- sofa
- volleyball

- 4 Read and choose. Then listen and check your answers.
- 1 A: Hello, I'm Jenny Mills.
 - B: a) This is Jenny.
- b) Hi, Jenny.
- 2 A: How are you?
 - B: a) Fine, thanks.
- b) I'm nine.
- 3 A: How do you do?
 - B: a) How do you do?
- b) By train.
- 4 A: See you tomorrow!
 - B: a) It's Monday.
- b) Bye!
- 5 A: Excuse me!
 - B: a) Yes. Can I help you? b) Hello!
- **6 A:** Have a good weekend.
 - B: a) It's Saturday!
- b) Same to you.
- 7 A: Thank you.
 - B: a) Don't mention it.
- b) I'm Kelly.
- 8 A: Where's the Park Hotel?

Module

- **B:** a) It's a big hotel.
- b) In Hill Street.

The U-file

Answer the questions about you:

- 1 How old are you?
- 2 When is your birthday?
- 3 Where do you live?
- 4 Which is your lucky number?
- **5** When are your school holidays?
- **6** What do your parents do?
- **7** What's your favourite song?
- 8 What's your favourite colour?
- 9 What's your favourite sport?
- 10 What's your favourite food?
- 6 Look at the pictures from the modules in this book. What do you think each module is about? Then go through the contents and find the modules.



Module



Module