

## Pupil's Book

Jenny Dooley - Virginia Evans





		Vocabulary	Structures	Cross-curricular links	
Module 1	<b>1 Hello!</b> (pp. 4-13)	Hello     blue, green, orange, pink, red, yellow	<ul><li>Hello, I'm</li><li>This is</li><li>My favourite colour is</li></ul>	Colours (Art)	
	2 My Schoolbag (pp. 14-23)	<ul> <li>book, pen, pencil, pencil case, rubber, schoolbag</li> <li>numbers 1-5</li> </ul>	<ul><li>The pen is blue.</li><li>What's this? It's a book.</li><li>Five pens.</li><li>This is my pen.</li></ul>	Numbers (Maths)	
Module 2	<b>3 My Home</b> (pp. 24-33)	<ul> <li>door, floor, house, roof, wall, window</li> <li>bed, chair, cupboard, table</li> </ul>	<ul><li>This is the roof. It's red.</li><li>This is my house.</li><li>Woody's on the table.</li></ul>	Make things in a house out of clay or Plasticine <sup>TM</sup> . <i>(Art)</i>	
	<b>4 My Toys</b> (pp. 34-43)	<ul><li>ball, car, doll, plane, teddy, train</li><li>numbers 6-10</li></ul>	<ul> <li>Here's a doll.</li> <li>I've got a teddy.</li> <li>Three and two is five.</li> <li>The small teddy is in the small box.</li> </ul>	Counting (Maths)	
Module 3	<b>5 My Face</b> (pp. 44-53)	<ul> <li>ears, eyes, hair, mouth, nose, tongue</li> <li>brush your hair, brush your teeth, wash your face, wash your hands</li> </ul>	<ul><li>Touch your nose.</li><li>I've got five eyes!</li><li>Wash your hair.</li><li>He's got yellow hair.</li></ul>	Ways to keep clean (Health & Safety)	
	<b>6 My Food</b> (pp. 54-63)	<ul> <li>apples, bananas, biscuits, cheese, cola, eggs, ice cream, milk, pizza, popcorn, sandwiches, tea</li> </ul>	<ul><li>I like bananas!</li><li>Give me some, please.</li><li>Do you like milk, Frosty?</li></ul>	Food that is bad for our teeth (Health & Safety)	
Module 4	<b>7 My Animals</b> (pp. 64-73)	<ul> <li>cat, cow, dog, hen, horse, sheep</li> <li>climb, fly, jump, run, swim</li> </ul>	<ul><li>The dog goes woof!</li><li>Two yellow cows!</li><li>I'm a horse and I can jump!</li><li>Can you jump?</li></ul>	Pip Squeak Wilfred (A drama game) (PE & Drama)	
	<b>8 My Senses</b> (pp. 74-83)	<ul> <li>hear, see, smell, taste, touch</li> <li>day, moon, night, stars, sun</li> </ul>	<ul><li>I can see a snail.</li><li>It's day.</li></ul>	Actions connected with day and night (Science)	

**Fun Time!** (pp. 84-85)

My World! (pp. 86-89)

Happy Easter! (pp. 92-93)

**Mother's Day!** (pp. 94-95)

Season's Greetings! (pp. 90-91)







Environmental studies	Project	Culture
Colours in nature	<ul> <li>My favourite colour</li> <li>ICT CLUB: Colours in nature</li> <li>ICT CLUB: Things of the same colour in public places</li> </ul>	Things of the same colour in public places
Living and non-living things	<ul> <li>My favourite school things</li> <li>ICT CLUB: A project about living and non-living things.</li> <li>ICT CLUB: My favourite playground games</li> </ul>	School playground games
Animals and their homes	<ul> <li>My room</li> <li>ICT CLUB: Animals and their homes</li> <li>ICT CLUB: My favourite fairy tale character/cartoon character and his/her house</li> </ul>	Fairy tale characters and their houses
Reusing coffee cans	My favourite toy     ICT CLUB: Popular toys from my     country	Popular toys from around the world
Facial characteristics in animals	Mr/Miss Potato     ICT CLUB: My favourite cartoon character	Popular cartoon characters from around the world
Food we get from cows, hens and trees.	<ul> <li>My favourite food</li> <li>ICT CLUB: My favourite food and drink from my country</li> </ul>	Tea in the UK, China and Russia
What animals can do	My farm     ICT CLUB: Animals that live in my country	Animals from around the world
Nocturnal animals	<ul> <li>Day/Night</li> <li>ICT CLUB: Things you can see, hear and taste in my country</li> </ul>	Things you can see, hear and taste in the UK and Italy





- 1 Listen and point to the characters. Then say: Hello, I'm (Erlina).
- 2 Who are they? Find them in the picture and say: This is (Erlina).







Make and play.



Hello, I'm Willow!









4 Listen and sing.













🜓 🏶 Look, point and say the colours. 🖇







- ♠ Listen, point to the colours and say. Then say what your favourite colour is.
- 1 Look at the picture, point to the colours and say. Then draw a picture of Frosty in your notebook.



















- 2 Listen and sing.
- 3 Copy the table in your notebook. Play the Colour Bingo game.








## Listen and look. 🎧






























Nature is full of colours! Point and say: (Green).

(Creen):

(Cre







🔁 Listen and choose. Say a or b. 🎧 🦃











Make a project. Present it to the class.





<sup>3</sup> Draw a picture of yourself in your notebook. Present it to the class: Hello, I'm ... . My favourite colour is (red).













1 Look at the pictures. Point and say the colours.

Make a project. Present it to the class.



## Point and say. 🔑 🦃














- 2 Point and say: Yellow Willow, ....
- 3 Play the Musical Colours game.

