



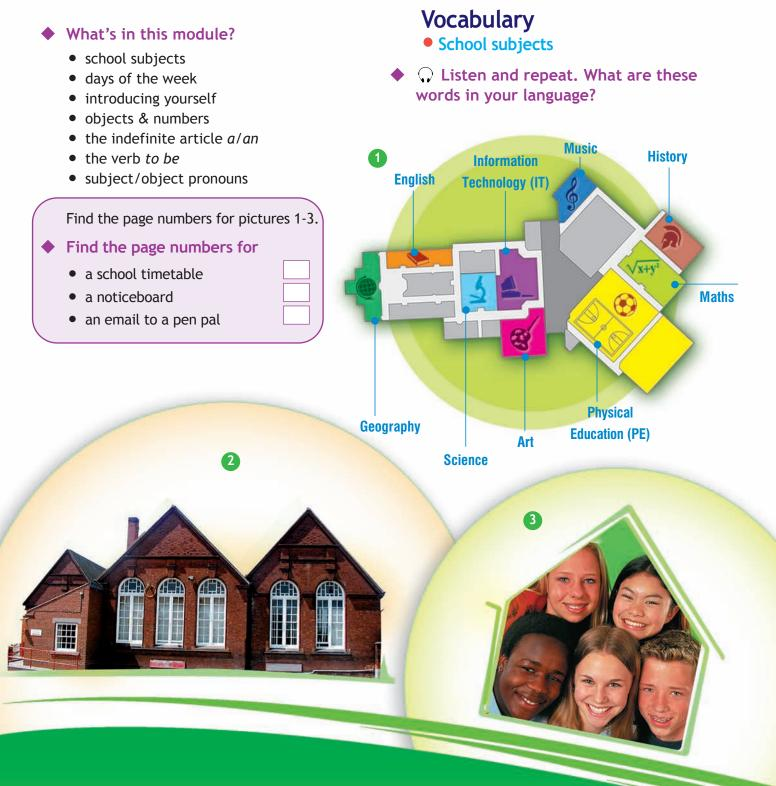
**Express Publishing** 

## Contents

Modules			Grammar	Vocabulary	
	0	pp. 4-6		<ul><li>English alphabet</li><li>Colours</li><li>Numbers</li></ul>	
	1	School days pp. 7-15 Self Check 1 p. 16	<ul> <li>The indefinite article a/an</li> <li>Subject/Object pronouns</li> <li>The verb to be</li> </ul>	<ul> <li>School subjects/objects</li> <li>Days of the week</li> </ul>	
	2	My favourites pp. 17-25 Self Check 2 p. 26	<ul> <li>The verb have got</li> <li>Plurals</li> <li>This/These - That/Those</li> </ul>	<ul> <li>Parts of the body</li> <li>Appearance</li> <li>Personal things</li> <li>Countries and nationalities</li> </ul>	
	3	My home, my castle pp. 27-35 Self Check 3 p. 36	<ul> <li>There is/There are</li> <li>Some/Any</li> <li>Possessive adjectives</li> <li>Prepositions of place</li> </ul>	<ul> <li>Rooms</li> <li>Ordinal numbers (1st - 20th)</li> <li>Furniture and appliances</li> </ul>	
	4	Strong ties pp. 37-45 Self Check 4 p. 46	<ul> <li>The verb can (ability)</li> <li>Possessive ('s/s')/whose</li> <li>Present simple</li> <li>Prepositions of time (at, on, in)</li> <li>Linkers (and, but)</li> </ul>	<ul> <li>Family members</li> <li>Character adjectives</li> <li>Daily routine</li> </ul>	
	5	<b>The animal kingdom</b> pp. 47-55 Self Check 5 p. 56	<ul> <li>Adverbs of frequency</li> <li>Question words</li> </ul>	<ul> <li>Parts of animal bodies</li> <li>Pets</li> </ul>	
	6	In all weathers pp. 57-65 Self Check 6 p. 66	<ul> <li>Present continuous</li> <li>Present simple or present continuous</li> </ul>	<ul><li>Seasons and months</li><li>Weather</li><li>Clothes</li></ul>	
	7	<b>Glory days</b> pp. 67-75 Self Check 7 p. 76	<ul> <li>Was/Were</li> <li>Past simple (regular verbs)</li> </ul>	<ul><li>Jobs</li><li>Famous people</li><li>Myths and legends</li></ul>	
	8	Special days pp. 77-85 Self Check 8 p. 86	<ul> <li>Past simple (irregular verbs)</li> <li>Countable/Uncountable nouns</li> <li>Some/Any/ (How) much/(How) many</li> </ul>	<ul> <li>Food and drinks</li> <li>Celebrations</li> </ul>	
	9	Modern living pp. 87-95 Self Check 9 p. 96	<ul> <li>Articles a/an - the</li> <li>The verb must/mustn't</li> </ul>	<ul> <li>Shops and products</li> <li>Places to go</li> <li>Types of films</li> </ul>	
	10	Holidays pp. 97-105 Self Check 10 p. 106	<ul> <li>Be going to</li> <li>The imperative</li> <li>The verb can/can't (permission)</li> <li>Present continuous (future meaning)</li> </ul>	<ul> <li>Holiday activities</li> <li>Precautions</li> <li>Means of transport</li> </ul>	
(	Songsheets (pp. 107-109)Word List (pp. 117-126)Exam Skills Practice (pp. 129-149)Grammar Reference Section (pp. 110-116)American English-British English Guide (p. 126)Irregular Verbs (p. 151)Pronunciation (p. 116)Key to Self Check Sections (pp. 127-128)Irregular Verbs (p. 151)				

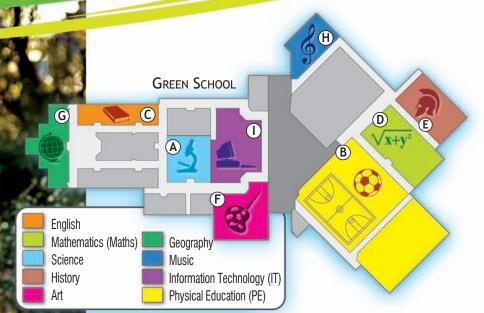
(Reading & Listening)	(Speaking & Functions)	Writing	Culture Corner/ Curricular Cut	
<ul><li>Classroom language</li><li>Textbook language</li></ul>	• telling the time		Internet research	
<ul> <li>a school noticeboard</li> <li>meeting a new student</li> <li>an email to a pen pal</li> </ul>	<ul> <li>talking about school</li> <li>talking about school objects</li> <li>introducing yourself</li> <li>greetings</li> <li>Pronunciation /ei/, /æ/</li> </ul>	<ul> <li>your own school timetable</li> <li>a paragraph about yourself</li> <li>an email to a pen pal</li> </ul>	<ul> <li>Schools in England</li> <li>Working together (Citizenship)</li> </ul>	
<ul> <li>Amazing Spidey</li> <li>Amy's present</li> <li>I♥stuffed animals</li> </ul>	<ul> <li>describing cartoon characters</li> <li>talking about your possessions</li> <li>buying a souvenir</li> <li>Pronunciation /u/, /n/</li> </ul>	<ul> <li>a short description of your favourite cartoon character</li> <li>an email describing your collection</li> </ul>	<ul> <li>UK souvenirs</li> <li>English-speaking countries (Geography)</li> </ul>	
<ul> <li>Houses in England</li> <li>A new flat</li> <li>My bedroom</li> </ul>	<ul> <li>talking about different types of houses</li> <li>viewing a house</li> <li>describing your bedroom</li> <li>Pronunciation /θ/, /ð/</li> </ul>	<ul> <li>a short description of your house</li> <li>a short text describing your bedroom</li> </ul>	<ul> <li>Haunted castles of Britain</li> <li>Taj Mahal (Art &amp; Design)</li> </ul>	
<ul> <li>My Secret Diary</li> <li>Steven Gerrard</li> <li>Teen's Favourite: Shakira</li> </ul>	<ul> <li>talking about your family</li> <li>talking about your daily routine</li> <li>identifying and describing people</li> <li>Pronunciation /s/, /z/, /ız/</li> </ul>	<ul> <li>a diary entry about your family</li> <li>your daily routine</li> <li>an article about your favourite actor</li> <li>short descriptions of a TV family</li> <li>a poem about your family</li> </ul>	<ul> <li>American TV Families</li> <li>My Family (Literature)</li> </ul>	
<ul> <li>Amazing Creatures</li> <li>Animals on Ice</li> <li>A Duster or a Budgie?</li> </ul>	<ul> <li>talking about animals</li> <li>a visit to the vet</li> <li>Pronunciation /e/, /3:/</li> </ul>	<ul> <li>sentences about your habits</li> <li>factfiles describing a wild animal</li> <li>an article describing your pet</li> </ul>	<ul> <li>Furry Friends</li> <li>It's an insect's life (Science)</li> </ul>	
<ul> <li>What's the weather like?</li> <li>Asking about clothes</li> <li>Greetings from</li> </ul>	<ul> <li>talking about weather and activities</li> <li>describing clothes</li> <li>making suggestions/responding</li> <li>Pronunciation /\alpha/, /\alpha/</li> </ul>	<ul> <li>a short email</li> <li>short descriptions of people's clothes</li> <li>a postcard to a friend</li> <li>a web page for your country/region</li> </ul>	<ul> <li>The Alaskan Climate</li> <li>What Weather! (Literature)</li> </ul>	
<ul> <li>Gone, but not forgotten</li> <li>Fact or Fiction?</li> <li>Antonio Banderas</li> <li>Weekend activities</li> </ul>	<ul> <li>reading years</li> <li>talking about famous people</li> <li>talking about your weekend</li> <li>Pronunciation /1/, /d/, /id/</li> </ul>	<ul> <li>statements about people from the past</li> <li>an article about mythical creatures</li> <li>Ricky Martin's biography</li> </ul>	<ul> <li>Famous British People</li> <li>The Incas (History)</li> </ul>	
<ul> <li>Spring Celebrations</li> <li>Exotic Dishes</li> <li>Birthday treats</li> <li>A takeaway menu</li> </ul>	<ul> <li>talking about festivals/ celebrations</li> <li>talking about your last birthday</li> <li>ordering food</li> <li>Pronunciation /g/, /dʒ/</li> </ul>	<ul> <li>a short article about a celebration you enjoyed</li> <li>an annual calendar with celebrations &amp; special food</li> <li>a short article about your birthday last year</li> </ul>	<ul> <li>Thanksgiving</li> <li>Danger! Keep out (PSHE)</li> </ul>	
<ul> <li>Shopping in London</li> <li>A visit to an art gallery</li> <li><i>Eragon</i> (film review)</li> </ul>	<ul> <li>offering help/asking for information</li> <li>talking about films</li> <li>asking for/giving directions</li> <li>Pronunciation /s/, /ʃ/</li> </ul>	<ul> <li>a short text about Selfridges</li> <li>classroom rules</li> <li>a film review</li> <li>a short text for tourists about a famous area in the capital city of your country</li> </ul>	<ul> <li>Leicester Square</li> <li>Road signs (Citizenship)</li> </ul>	
<ul> <li>Hotspots in the UK</li> <li>How to stay safe at the beach</li> <li>a letter from Madrid</li> </ul>	<ul> <li>your plans for the summer</li> <li>inviting and accepting or refusing invitations</li> <li>giving advice</li> <li>Pronunciation /ŋ/</li> </ul>	<ul> <li>about your plans/ intentions for this weekend</li> <li>a letter to a friend about your holiday plans</li> <li>a board game</li> </ul>	<ul> <li>Tour beautiful Scotland by coach!</li> <li>Safe camping (Science)</li> </ul>	

## School days



Module





- 2 Look at the map of Green School and the timetable. Find the classroom for each subject.
- A: Where's the Maths lesson?
   B: In Room D.

ΤΙΜ	ЕТА	ABLE
8:30-9:25	Maths	►D
9:30-10:25	IT	
10:25-10:40		Break
10:40-11:35	English	
11:35-12:30	PE	
12:30-1:30		Lunch Break
1:30-2:30	Science	
2:30-3:30	History	

#### • Days of the week

 $\bigcirc$  Listen and repeat. Say these words in your language.

Sunday, Monday, Tuesday, Wednesday, Thursday, Friday, Saturday

### Vocabulary • School subjects

What's your favourite subject?



# First day!

#### Introducing yourself

UNIT

Read the dialogue. How are Bob and Susan related? Act out similar dialogues.

Bob: Hello. My name's Bob, Bob Thomas.
Susan: Hi! I'm Susan Wilson.
Bob: Nice to meet you, Susan.
Susan: Nice to meet you, too.

### Reading

a) Read and listen. Where are the two boys? Are they friends?

Raleigh:	Excuse me, where is the Science		
	lesson?		
David:	It's in Room D. Are you new to the		
	school?		
Raleigh:	Yes, I am. My name's Raleigh.		
David:	My name's David. Nice to meet you,		
	Raleigh. That's a strange name. How		
	do you spell it?		
Raleigh:	: It's R-A-L-E-I-G-H.		
David:	I see. How old are you?		
Raleigh:	gh: I'm twelve. And you?		
David:	I'm twelve too! Are you in Class 2E?		
Raleigh:	Yes, I am!		
David:	Me too! Let's go to the Science lesson		
	together then!		

b) Read again. Mark statements 1-4 *T* (true) or *F* (false).

- 1 The History lesson is in Room D.
- 2 Raleigh is new to the school.
- 3 David and Raleigh are 12 years old.
- 4 David and Raleigh aren't in the same class.



## Grammar see p. 110

Subject/Object pronouns Zaimki osobowe w funkcji podmiotu i dopełnienia

#### a) Read the box. Find examples in the text.

Funkcja podmiotu					
I,	you,	he/she/it,	we,	you,	they
		Funkcja do	pełnie	nia	

me, you, him/her/it, us, you, them

Hi! I'm John Smith. I'm 12 years old. This is my brother, Tom. Look at him. He's the same as me. He's 12, too. We are twins.

b) Replace the words in bold with the correct pronoun.

- 1 Linda is 12 years old.
- 2 Look at Tom and Lyn. Tom and Lyn are twins.
- 3 How old are Bill and Sue?
- 4 Jim and I are friends.
- 5 Look at Steve. Steve is new to the school.

#### • The verb to be Czasownik to be

a) Read the box. Find examples of the verb to be in the dialogue on p. 10.

Zdania twierdzące	2	Zdania przeczące
I'm in Room D.		I'm not in Room A.
You're in Room D.		You aren't in Room A.
He's in Room D.		He isn't in Room A.
She's in Room D.		She isn't in Room A.
It's in Room D.		It isn't in Room A.
We're in Room D.		We aren't in Room A.
You're in Room D.		You aren't in Room A.
They're in Room D	•	They aren't in Room A.
Zdania pytające		Krótkie odpowiedzi
Am I in Room E? Yes		, I am./No, I'm not.
Are you in Room E? Yes		, you are./No, you aren't.
Is he in Room E? Yes		, he is./No, he isn't.
Is she in Room E? Yes		, she is./No, she isn't.
Is it in Room E? Yes,		, it is./No, it isn't.

Is it in Room E?Yes, it is./No, it isn't.Are we in Room E?Yes, we are./No, we aren't.Are you in Room E?Yes, you are./No, you aren't.Are they in Room E?Yes, they are./No, they aren't.

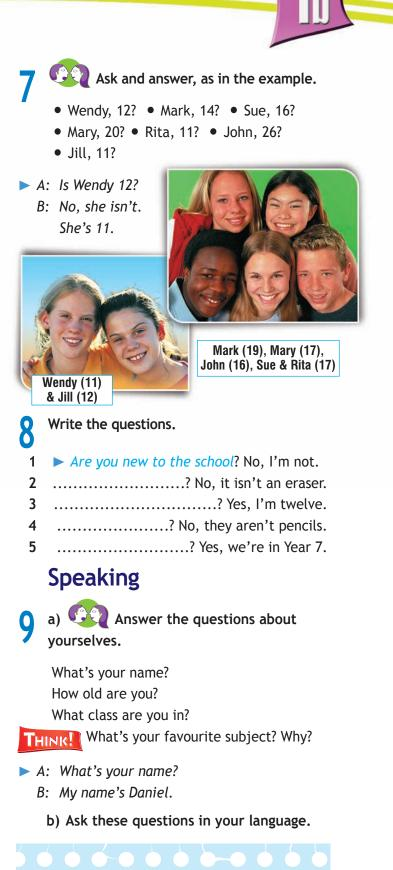
b) Complete the sentences. Use 'm, 's, 're.

- 1 Susan ..... new to the school.
- **2** I ..... 13 years old.
- **3** They ..... in Room E.
- 4 He ..... my best friend.
- 5 You ..... in Year 7.

## 5 Rewrite sentences 1-5 in the negative form.

Susan isn't new to the school.

- 4 ..... you and Mary in the same class? No, .....
- **5** ..... he a teacher? No, ......



## Writing

Complete the sentences about yourself. I'm ... . I'm ... years old. My favourite subject is ....

Write soon

### Reading

UNIT

Look at the text. What type is it? Read it and complete the table.

 Email

 From:
 Patricia

 To:
 Jane@yahoo.com

 Subject:
 Hi!



Hi! My name's Patricia. I'm 12 years old and I'm a student at Merton Secondary School. My favourite school subjects are English and History. My favourite singer is Enrique Iglesias. He's great! What about you? Please write soon. Patricia Jones

Name: Patricia Jones

Age: 1) ...

School name: 2) ...

Favourite school subjects: 3) ...

Favourite singer: 4) ...

#### Learning to learn

#### Szyk wyrazów w zdaniu: podmiot i czasownik

W zdaniach twierdzących w języku angielskim podmiot stawiamy najczęściej przed czasownikiem. *Alison* is English. **She** is a teacher.

## Put the words in the correct order.

- 1 is / Ann / 12 years old
- 2 student / is / he / a
- 3 singer / Shakira / a / is
- 4 are / they / 13 years old

### Learning to learn

#### Wielka litera

W języku angielskim wielką literą zaczynają się zdania, imiona (John), nazwy przedmiotów szkolnych (Maths), dni tygodnia (Monday), miesięcy (April), oraz krajów (Spain). Również zaimek osobowy I piszemy wielką literą.

## Correct the mistakes in sentences 1-4.

- 1 ann is 12. she's in my class.
- 2 They are claire and steve smith.
- 3 Nora and Phil are from england.
- 4 The art class is in Room D on tuesdays and thursdays.

## Speaking

Answer the questions.

- 1 What's your name?
- 2 How old are you?
- 3 What school are you in?
- 4 What's your favourite school subject?
- 5 Who's your favourite singer?

### Writing (an email to a pen pal)

5

Portfolio: Use your answers from Ex. 4 to write

your reply to Patricia.



Look at the diagram. What is it about?



2 Match the people in the pictures to the type of school. Tell your partner.

Laura's 17 years old. She's at sixth form.

Project

In groups, make a similar diagram about the education system in your country. How similar is it to England's? Laura - 17

Fiona - 13

Jim - 19

Workbook 1d

Tim - 9


#### Greetings

UNIT

 $\bigcirc$  Listen and repeat. Say these greetings in your language.

Hello







 $\mathbf{Q}$  Listen and match the dialogues to the pictures. Read the dialogues. Who are friends? Who are relatives?

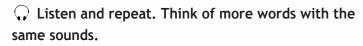
1	Jane:	Good morning, Paul!
	Paul:	Hello, Jane!
	Jane:	How are you?
	Paul:	I'm fine, thanks. And you?
	Jane:	Not bad. See you later!
	Paul:	OK. Goodbye!
		2 Liz: Goodbye, Mum!

Liz: Goodbye, Mum! Mrs Brown: Goodbye, Liz. See you later. Liz: See you.

3

🙀 Act out similar dialogues.


### Pronunciation /ei/, /æ/



/ei/: grade, name, same, later /æ/: am, thanks, atlas, bag, man

## Citizenship

- THINK! How do you like working at school?
- ▶ I like working ... because ...



- Look at the title and the pictures. What is the poster about? Read, listen and check.
- Use the letters to form verbs.

1	ksa	► ask
2	hares	
3	ysa	
4	kool	
5	stneil	

Read again, then say three rules you remember about working together.



Curricula

Working in pairs/groups is fun! When you work in pairs/groups:



Look at your partner.

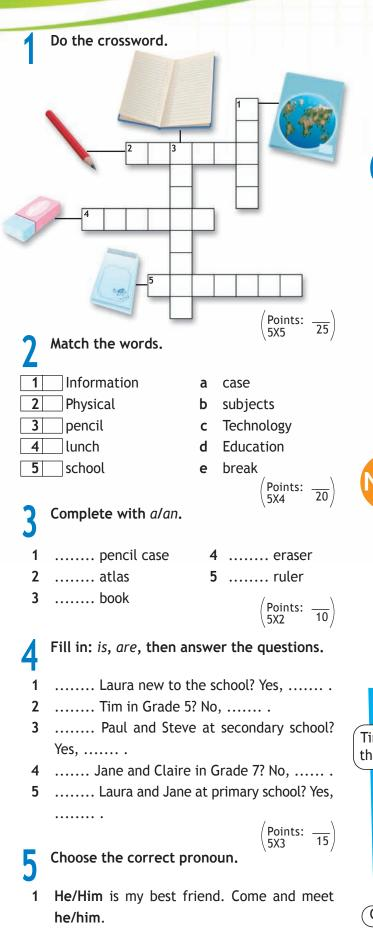
Listen to your partner.





Ask questions.

# 1 Self Check



- 2 Look at they/them. They/Them are my teachers.
- 3 She/Her name's Laura. She/Her is new here.
- 4 Look at they/them. They/them are friends.
- 5 I/Me am 12 years old. How old are they/them?

Points: -5X2 10

(Points: \_\_\_\_\_)

(My score:  $\frac{100}{100}$ 

### Choose the correct response.

- 1 A: Good morning, Paul.
  - B: a Good morning, Ann!
    - **b** And you?
- 2 A: How are you?
  - B: a l'm fine, thanks.
    - **b** Thank you.
- 3 A: Goodbye Tony.
  - B: a How are you?
    - **b** Goodbye Sally. See you later.
- 4 A: See you later!
  - B: a See you.
    - **b** Fine, thanks.

```
Now I Can ...
```

- \ . . . . . . . . . . . .
- talk about school subjects/objectswrite a school timetable
- white a school timetable
   introduce myself and greet people
- use capital letters correctly
- write an email to a penfriend about myself
- talk about schools in England & in my country





Access 1-4 to seria nowoczesnych podręczników przygotowujących do zreformowanego egzaminu gimnazjalnego. Zawiera specjalne sekcje egzaminacyjne, które zostały opracowane zgodnie ze standardami wymagań egzaminacyjnych obowiązujących od 2012 roku. Podręcznik Access 1 odpowiada poziomowi A1 w skali przyjętej przez Radę Europy i przeznaczony jest dla uczniów rozpoczynających naukę języka angielskiego w gimnazjum.

Student's Book





Resource Pack & Tests

Teacher's Resource Pack (Worksheets, Pairwork Activities,

Portfolio Activities, Games & Tests)



Grammar Book



Interactive Whiteboard Software

Teacher's Book



Class CDs

**Express Publishing** 

ISBN 978-1-84679-470-4

